

# Model **8946-T**

# **Prizm Urinal** Top Supply



Model 8946-T

Prizm Urinal Top Supply, Off-Floor, Wall Waste

All urinals specified on this sheet are configured with a 1-1/2" NPTE top spud inlet for a top supply flush valve (flush valve sold separately).

- Angular Front **Commercial WASHOUT Urinal Requiring Commercial Water Supply Line** to Operate. Water Flow Pressure 35 psi (2.41 bars); Water Supply Line 1" (25 mm).
- TOP SUPPLY (Exposed) Flush Valve Configuration **Compatible Flush Valve (Sold Separately) Releases** 1.0 Gallons (3.8 Liters) per Flush. Wall Supply Flush Valve configurations are also available.
- 16-Gage STAINLESS STEEL CONSTRUCTION Satin Finish is Standard; Also Available in Mira Finish (High Polish)
- ADA Compliant Urinals are Compliant when Properly Installed



ANSI, UFAS Compliant



MODEL/OPTION #

**CONFIGURATION** - Required Selection

**TOP SUPPLY COMMERCIAL PRIZM URINAL** 

#### **Off-Floor, Wall Waste Configuration**

- ☐ Satin Finish (Standard) 8946-T
- ☐ Mira Finish (High Polish)8946-T-HP



#### **ADA COMPLIANT**

Properly mounted 8946-T urinals are ADA Compliant. ADA compliance is subject to the interpretation and requirements of local code authority. Please check your local ADA regulations.

#### **FLUSH VALVE SELECTION**

INIT.

#### Top Supply (Exposed) Flush Valves

Requires commercial water supply to operate; Water flow pressure 35 psi (2.41 bars); Water supply line is 1" (25 mm) diameter; Flush valve releases 1.0 gallons (3.8 liters) per flush; flush valve sold separately from fixture.



■ Manual Flush

☐ Electronic Sensor FV1.0-T-SO

Valve requires 120 VAC, 60Hz Plug-in Power Supply



**☐** Battery-Powered **Electronic Sensor**  FV1.0-T-BSO

Valve requires 4 AA Batteries



N	h
જે'	"
/,	

### **APPROVAL FOR MANUFACTURE**

COMPANY:
PROJECT NAME:
Signee's Name Written Clearly:
Date

AUTHORIZED SIGNATURE:

Stainless Steel Urinals are Recyclable

Neo-Metro is a Member of U.S. Green **Building Council** 



↑ WARNING: Cancer and Reproductive Harm - www.P65Warnings.ca.gov

Tech Sheet: **TS8946T** Page **1 of 2** Last Revised: **08/04/18** 

NEO-METRO



## Model **8946-T**

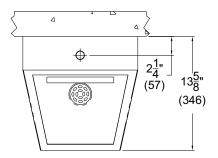
## Top Supply Urinal

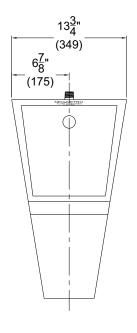
**PRODUCT Specification . . .** Prizm Urinal is an angular washout type urinal. Fixture is fabricated from 16-gage, Type 304 stainless steel. Satin Finish Stainless Steel is standard. The urinal is also available in Mira (high polish) Stainless Steel. Supplied with a 1-1/2" (38 mm) P-trap for waste outlet. Model 8946-T is configured for a Top Supply flush valve (sold separately). Urinals shall be wall mounted with a recommended rim height of 20" (508 mm) above finished floor. Urinals meet ASME/ANSI guidelines as outlined in A112.19.2.

PLUMBING Specification . . . Wall mounted washout urinal utilizing a 1" (25mm) water inlet to flush valve. The urinal is supplied with a 1-1/2" (38) waste connection. Check applicable plumbing codes. Model 8946-T is configured with a top spud inlet for a Top Supply (exposed) flush valve. Flush valves are sold separately. Compatible flush valves release 1 gallon (3.8 liters) per flush.



The urinal is ADA compliant if installed with a rim height of 17" (432 mm) and appropriate flush valve is used. Other ADA considerations may be required. Please check your local accessibility requirements.

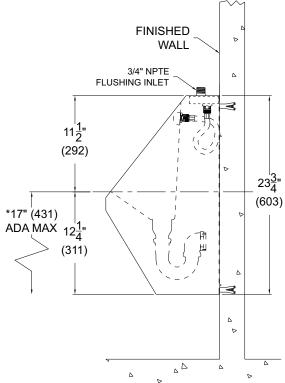




8946-T **TOP SUPPLY PRIZM URINAL** 



**TOP SUPPLY -**Top Spud Inlet for Top Supply (Exposed) Commercial Flush Valve (valve sold separately)



INSTALLATION INSTRUCTIONS ARE AVAILABLE

Neo-Metro assumes no responsibility for use of void or suspended data. All dimensions are nominal and subject to manufacturer change without notice.

Latest product information www.neo-metro.com

Tech Sheet: **TS8946T** Page **2 of 2** Last Revised: **08/04/18** 

NEO-METRO